



We have started a #LIFEworkbalance campaign and we need your help to complete our LIFE/work balance survey.

We hope to publish the results soon, so please give 15 minutes of your time to help us get a true picture of school life.

Want to be a part of this campaign? Take the <u>survey</u> on our website and share it with your colleagues!



Year 1 – Summer Block 2 – Singular and Plural – Single Nouns

About This Resource:

This PowerPoint has been designed to support your teaching of this small step. It includes a starter activity and an example of each question from the Varied Fluency and Application and Reasoning resources also provided in this pack. You can choose to work through all examples provided or a selection of them depending on the needs of your class.

National Curriculum Objectives:

English Year 1: (1G6.3) <u>Regular plural noun suffixes –s or –es [for example, dog, dogs; wish, wishes], including the effects of these suffixes on the meaning of the noun</u> Terminology for pupils:

- (1G6.3) <u>singular</u>
- (1G6.3) <u>plural</u>

More resources from our Grammar, Punctuation and Spelling scheme of work.

Did you like this resource? Don't forget to <u>review</u> it on our website.



Year 1 – Summer Block 2 – Singular and Plural – Single Nouns

Notes and Guidance

- Children should have an understanding of nouns from work done in previous blocks using capital letters for names, people, places, days and months.
- In this step, children will learn that a singular noun is a word used to name a person, place or object and is used to describe only one of these, for example: *chair, mum, bathroom*.
- Children will identify singular nouns and practise using these in their writing with some pictorial support.

Focused Questions

- Match the image to the correct word.
- Which words are nouns?



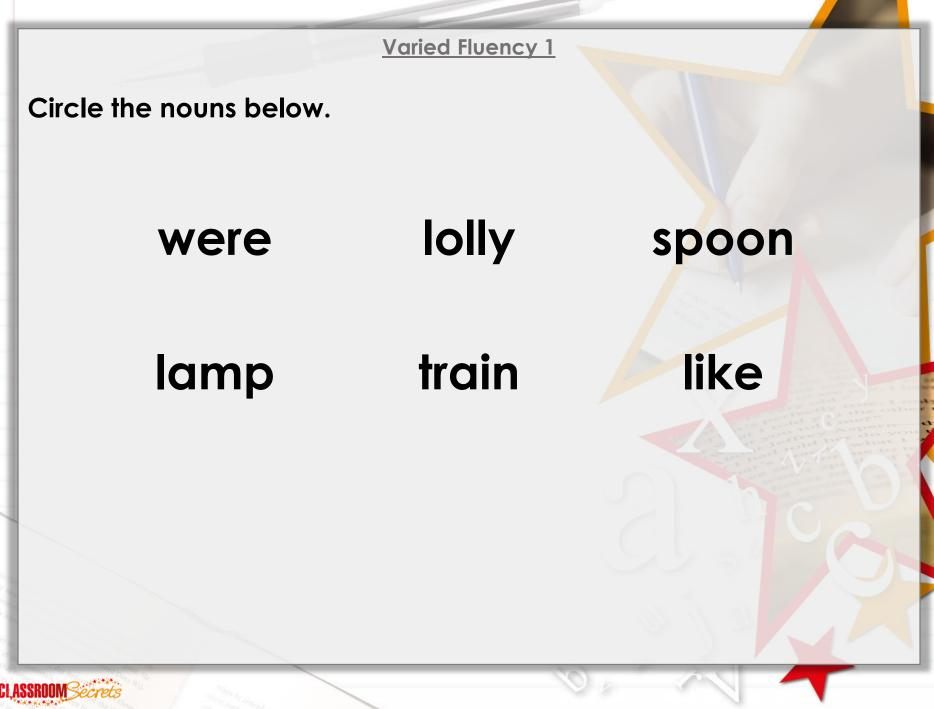
Year 1 - Summer Block 2 - Singular and Plural

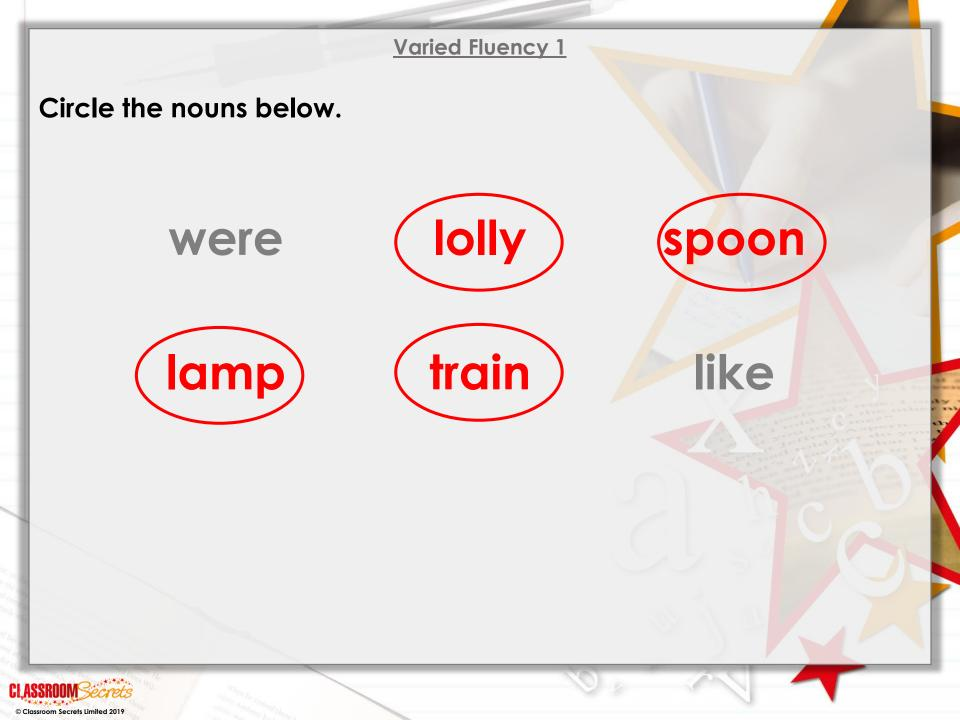
Step 1: Single Nouns

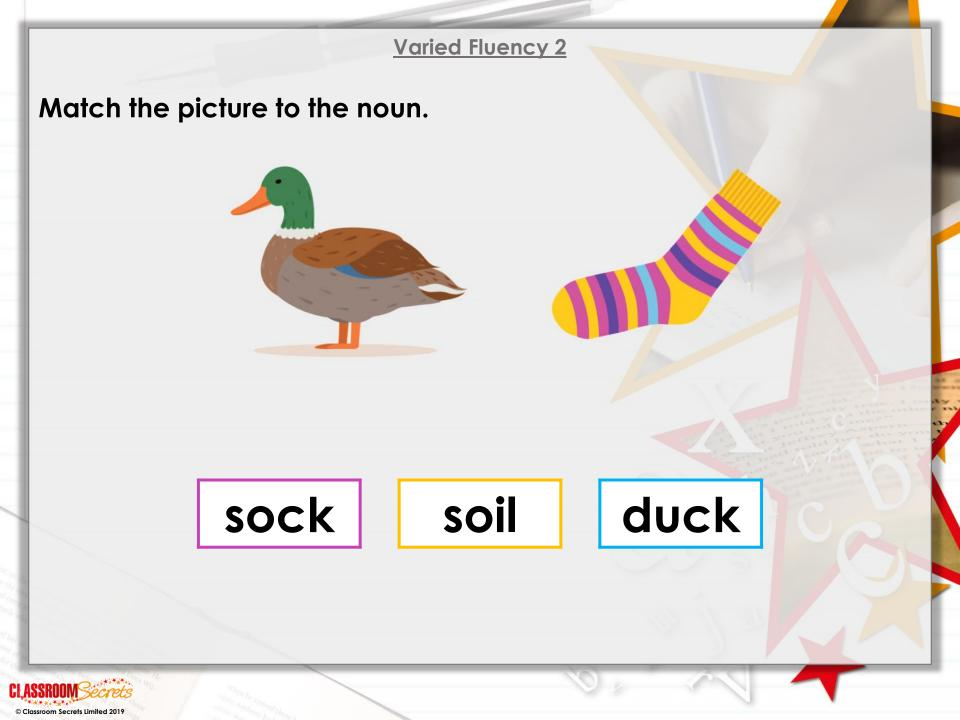


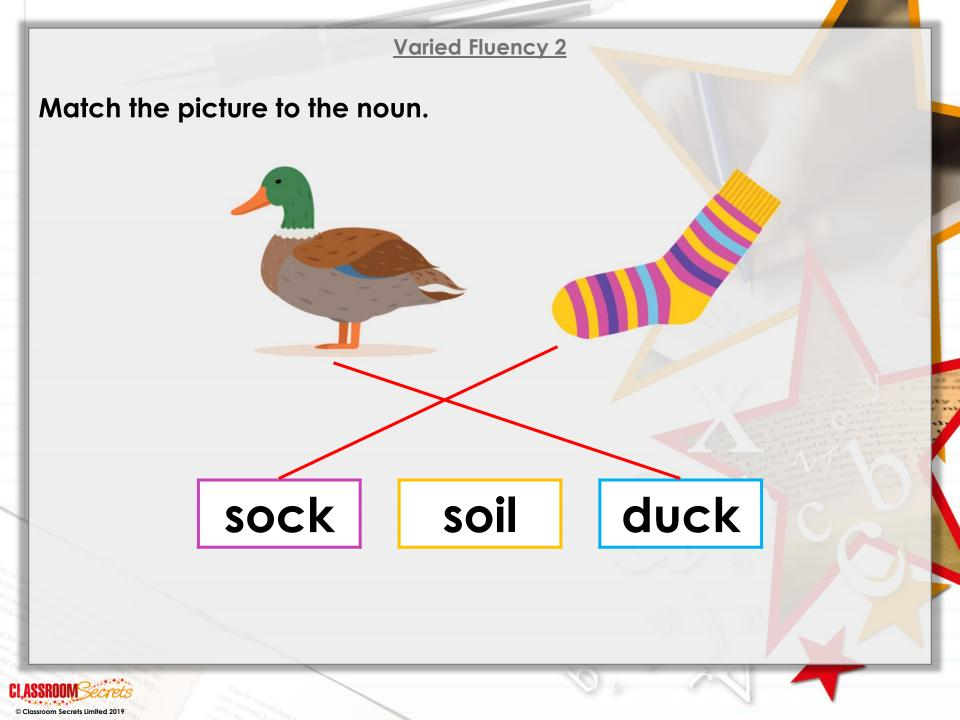












	Varied Fluency 3	
Sort the nouns into the	e table.	
Day	Month	Name
		er sterer a her atom
Mark	Tuesday	October
Sally	November	Sunday 🚽

	Varied Fluency 3	
ort the nouns into the t	able.	
Day	Month	Name
Tuesday	October	Mark
Sunday	November	Sally
Mark	Tuesday	October
Sally	November	Sunday
1. 100 100 10.		

© Classroom Secrets © Classroom Secrets Limited 2019

Application 1

Write down 3 nouns that you can see in the picture.



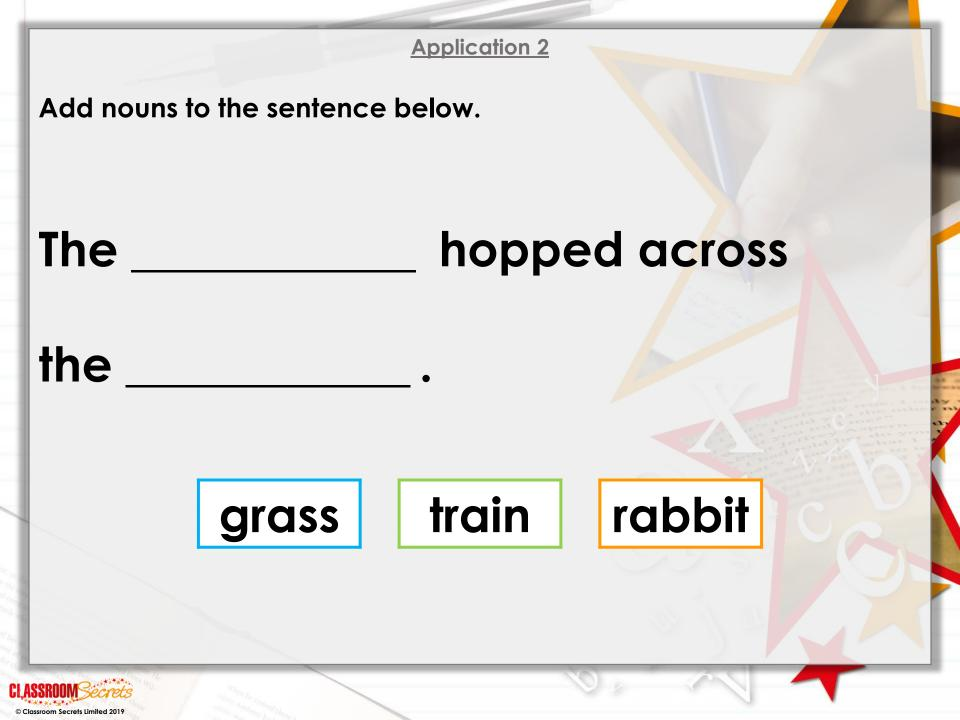
Application 1

Write down 3 nouns that you can see in the picture.



Various answers, for example:

farmer fork corn hat cow grass sky cloud



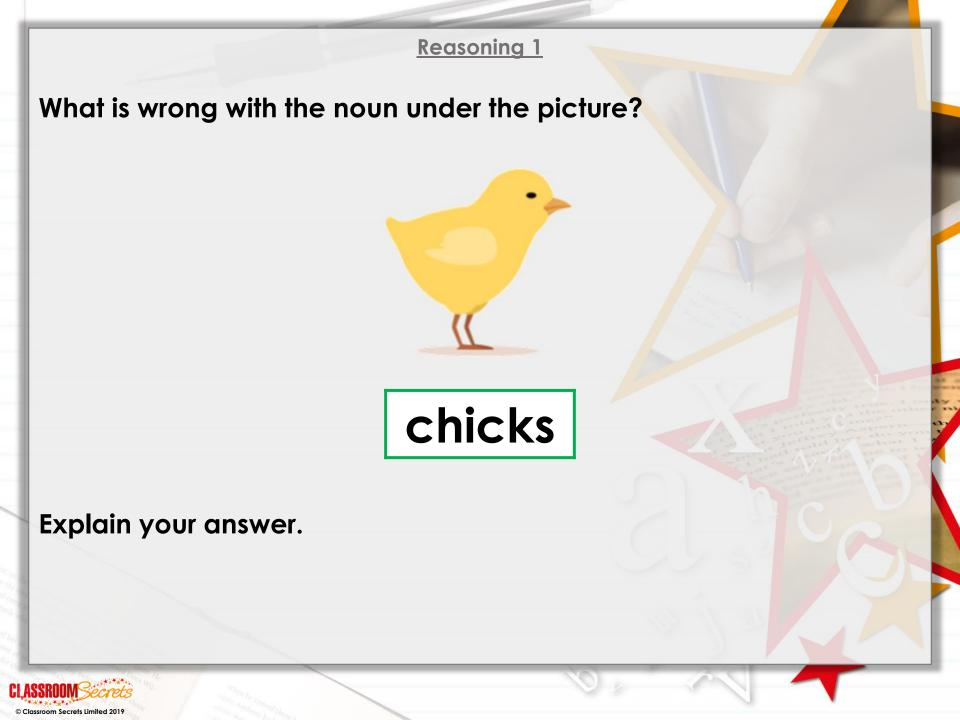


Add nouns to the sentence below.

The **rabbit** hopped across the **grass**.









What is wrong with the noun under the picture?



Explain your answer. The noun is wrong because...

Reasoning 1

What is wrong with the noun under the picture?

chicks

Explain your answer. The noun is wrong because there is only one chick.

